

Totalising, Dosing and Monitoring Electronics

pulse input



measuring

monitoring

analysing

ZOK



2" pipe mounting kit



Wall mounting kit







- LCD-display, background lighting
- 2 pulse inputs (NPN, PNP, NAMUR, reed switch etc.)
- Analogue, switching, pulse, relay output, status output
- Sensor supply
- Free scaling
- Universal housing, panel mounting or field housing





KOBOLD companies worldwide:

AUSTRALIA, AUSTRIA, BELGIUM, BULGARIA, CANADA, CHINA, CZECHIA, EGYPT, FRANCE, GERMANY, GREAT BRITAIN, HUNGARY, INDIA, INDONESIA, ITALY, MALAYSIA, MEXICO, NETHERLANDS, PERU, POLAND, REPUBLIC OF KOREA, ROMANIA, RUSSIA, SPAIN, SWITZERLAND, THAILAND, TUNISIA, TURKEY, USA, VIETNAM

KOBOLD Messring GmbH Nordring 22-24 D-65719 Hofheim/Ts.

Head Office: +49(0)6192 299-0 +49(0)6192 23398 info.de@kobold.com www.kobold.com









Technical Details

External power supply: $5...28 V_{DC}$ (without using the

analogue output)

 $8...28 V_{DC}$ (with using the

analogue output)

12...28 V_{DC} with relay output max. power consumption: with DC supply voltage approx.

70 mA (with full

backlight, without outputs)

Ex versions: $U_i = 28 \text{ V}$

 $I_i = 100 \text{ mA}$ $P_i = 0.7 \text{ W}$

See table on page 7 for details

Battery (battery for

operation): 3.6 V/2200 mAh

Lithium size AA

Battery life in battery mode: dependant on the chosen sleep

mode

max. 17 months min. 3 months

Display: LCD, graphic 128x64,

backlight adjustable (only with

external supply)

Size of main display value: 12.5 mm

Display resolution of main

display value: 5 digits, based on measuring

range end value

Engineering units

displayed: litres, millilitres, gallons (US or

UK), barrel, m³, user defined engineering units displayed

Input scaling range: 0.001 ... 99,999.999 with

3 floating decimal points

Mounting: meter mount, wall, surface, pipe

or panel mount, field mount

Measuring inputs: 2 x pulse input, type: NPN,

PNP, NAMUR, Reed, Hall, active (configurable with software) Input frequency: 0.1 ... 1000 Hz, High-Low-threshold 1 V_{DC} , max. Input amplitude 30 V_{DC}

Basic accuracy of flow

measurement: <0.1 % of reading

(the accuracy of the displayed value depends on the adjusted scale and display resolution)

scale and display resolution)

Sensor supply: $8 V_{DC}$, max. 30 mA

(with external supply $> 10 V_{DC}$)

Arithmetic functions: A+B, A-B with scalable ana-

logue output

Description

The electronic units ZOK-Xx are specifically designed for the calculation, display and transfer of calculations and flow rates of flow meters with pulse or frequency outputs. The instruments display flow rate, day counter (resettable) and total counter in the operator-selected units. A clear multilingual menu guides you through the programming of the device that largely eliminates the requirement of constant usage of operating manual. All user-specific program settings are retained even when changing the battery.

The electronics options ZOK-ZxK are weather resistant and adequately reflect IP66/67 (NEMA 4X). The electronics is housed in a UV-resistant, glass-filled nylon housing with stainless steel screws and FPM seals.

The option ZOK-ZxP is in a panel housing 96x96 mm with protection class IP44. The option ZOK-ZxF is available in powder coated aluminum extruded housing with plastic lids and appropriate protection class IP66/67. The instruments are suitable for harsh indoor or outdoor environments and comply with EU Directive 2004/108/EC (Electromagnetic Compatibility).

Significant Characteristics

- Battery life or external powered, graphic LCD-display resettable and cumulative totaliser, 5 digit main value display, configurable
- Robust field or panel mountable housing
- Simple programming
- Universal pulse inputs
- Display backlighting
- Status output
- Scalable pulse output
- Optional: wall or pipe mounting

Totalising, Dosing and Monitoring Electronics Model ZOK



Outputs

Status output:

transistor output, Push-Pull

(PP), max. 300 mA,

overload protection

Relay outputs (only -Z2):

potential-free changeover contacts, max. switching voltage 230 V_{AC/DC}, max. current

load dependent (see diagram)

Solid-state relay output

Switching outputs:

(only E2/E5):

max. switching voltage: 30 V_{DC} $R_{\text{ON}}\!=\!1700~\Omega,~R_{\text{OFF}}\!>\!10~\text{G}\Omega$ to be used with NAMUR-isolated switching amplifier

transistor output PNP, NPN or

Push-Pull (PP), with software

configurable,

max. output current: 300 mA

(source/sink), overload protection

Pulse output: transistor output, Push-Pull

(PP), max. 300 mA, overload protection

Analogue output: 4-20 mA, 2-conductor loop

operation or 3-wire operation (current source or sink) selectable by external wiring,

free scaling,

max. load: 750 Ω at 24 V_{DC} ,

250 Ω at 14 V_{DC}, 150 Ω at 12 V_{DC}, Resolution: 16 bits

Operation: 4 buttons

Housing: plastic, PA6, GF-enhanced

Protection: IP66/67 (not for panel

mounting)

Cable entry: 3xM20x1.5 or ½" NPT

(prepared, not for panel mounting device)

Electrical connection: plug-in terminals

ATEX Certification: (Ex) II 2G Ex ia IIC T4 Gb

IECEx Certification: Ex ia IIC T4 Gb

Ambient temperature: ZOK-Z: -20...+80°C

ZOK-E: -20...+60°C

Additional Data for Options ZOK-ZxP and ZOK-ZxF

Power supply: $12...28 V_{DC}$ (supply option -6)

90-260 V_{AC} (supply option -0) battery operation only with ZOK-ZxF with supply option 3

See table on page 7 for details

Sensor supply: 8 V with supply voltage $\geq 8,5 V_{DC}$

(supply option -3)

8 V or 24 V selectable (supply option -0 and 6). Max 30 mA.

Relay outputs: potential-free changeover

contacts, max. switching

voltage 230 V_{AC/DC},

max. current load dependent

Analogue output

(at ZOK-Z3P): 4-20 mA, 3-wire,

current source

(see diagram)

Housing: ZOK-ZxP panel mounted,

96x96 mm, depth 60 mm

degree of protection front IP65,

backside IP20

ZOK-ZxF aluminium housing

with plastic lid PA6

117 x 117 mm, depth 127 mm

Protection: IP65

Cable entry: 3xM16x1.5/2xPG13.5 for

ZOK-ZxF

3xscrew terminals for ZOK-ZxP

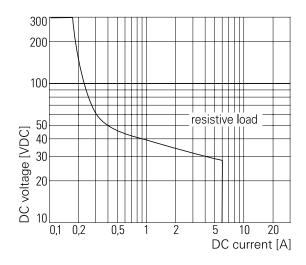
Retention of meter readings

in case of power failure: in integrated, non-volatile

memory

Ambient temperature: -20...+80°C

Max. DC load breaking capacity





Instrument/Functions overview ZOK...

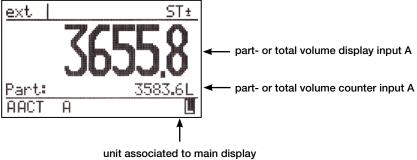
| Function | Z1P/Z1F | Z1K/M/0 | Z2P/Z2F | Z2K/M/0 | Z3P/Z3F | Z3K/M/0 | Z5K/M/0 | E1K/M | E2K/M/0 | E3K/M/0 | E5K/M/0 |
|--|--------------|------------|--------------|---------|--------------|-----------|---------|-------|--|-----------|---|
| Dual counter | х | х | | | х | Х | х | Х | | х | х |
| Dosing function | | | х | х | | | | | х | | |
| Controller function | | | | | х | Х | х | | | х | х |
| Certification | | | | | | | | | | | |
| ATEX/IECEx Certification | | | | | | | | х | х | х | х |
| Power supply | | | | | | | | | | | |
| DC-supply | х | Х | Х | Х | Х | Х | Х | Х | х | Х | Х |
| AC-supply | Х | | Х | | х | | | | | | |
| Battery operation (output deactivated) ²⁾ | | х | | | | х | | х | | х | |
| Battery included in shipment | | х | | | | х | | х | | х | |
| Sensor supply (only | y with exte | rnal powe | r supply) | | | | | | | | |
| Sensor supply | 8 V/ 24 V | 8 V | 8 V/ 24 V | 8 V | 8 V/ 24 V | 8 V | 8 V | 8 V | 8 V | 8 V | 8 V |
| Electrical outputs (| only with e | xternal su | pply) | | | | | | | | |
| Relay outputs | | | х | х | х | | х | | with solid- state relay board ¹⁾ | | with solid- state relay board 1) |
| Status outputs | х | х | х | х | х | Х | х | | | | |
| Analogue outputs | | | | | 3L | 2L/ 3L | 3L | | | 2L/ 3L | 3L |
| Pulse outputs | | | | | х | х | х | | | | with solid- state relay board 1) |
| LCD-display | | | | | | | | | | | |
| Selectable units | х | х | х | х | х | х | х | х | х | х | х |
| Decimal point | х | х | Х | х | х | Х | х | Х | х | х | х |
| Accumulative total | х | х | Х | х | х | Х | х | Х | х | х | х |
| Resettable total | х | х | Х | х | х | Х | х | Х | х | х | х |
| Linearisation | х | Х | | | х | Х | х | Х | х | х | х |
| Rate display | х | х | Х | Х | Х | Х | х | Х | х | Х | х |
| Backlighting | Х | х | Х | х | х | Х | х | | | | |
| Arithmetic functions | X | Х | | | Х | х | х | Х | х | Х | Х |

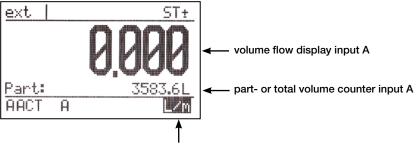
 $^{^{1)}}$ Solid-state relay board serves as a galvanic separation to be used in hazardous area $^{2)}$ Battery operation only applicable with a passive sensor (e.g. reed switch)



Display

Display layout in measuring mode single channel (ZOK-Z1/E1/Z3/E3/E5)



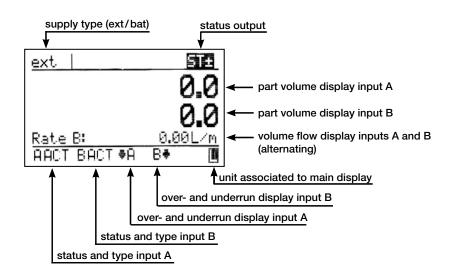


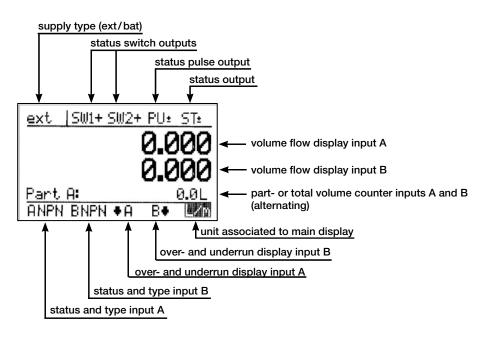
unit associated to main display

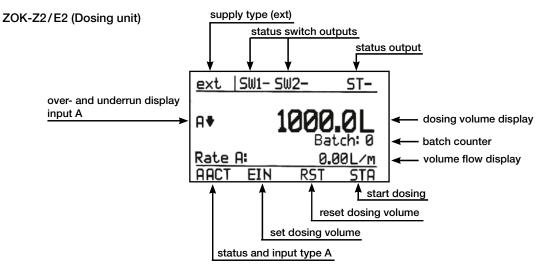


Display (continued)

Display layout in measuring mode for dual channel (ZOK-Z1/E1/Z3/E3/E5)







Totalising, Dosing and Monitoring Electronics $\mathsf{Model}\ \mathsf{ZOK}$



Order Details (Example: ZOK-Z1 K M F 3 0 0)

| Model | Electronics | Housing type | Electrical connection/ cable gland | Input | Power supply | Options | Special |
|-------|---|---|--|----------------------------------|--|---|---|
| ZOK- | Z1 = dual totaliser LCD Z2 ² = dosing unit LCD Z3 = rate totaliser LCD, 4-20 mA Z5 = as Z3 with 2 relays E1 = as Z1 with ATEX/ IECEx approval E2 ² = as Z2 with ATEX/ IECEx approval E3 = as Z3 with ATEX/ IECEx approval 4-20 mA, without pulse- and switching outputs E5 ⁶ = as E3 with 4-20 mA and pulse- and switching outputs | 01) = universal mount (standard, round plastic without holder plates/without holes) K = universal mount (standard, round plastic with holder plates) M = universal mount (round plastic for retrofitting DON) P1) = panel mount 96 x 96 F1) = field housing | M³) = 3 x M20 x 1.5 cable entry 2³) = 3 x ½" NPT cable entry K³) = terminal on the back N⁴) = 3 x M16 x 1.5 cable entry P⁴) = 2 x PG13,5 | F = pulse/ frequency input | $3^{2)} = 528 V_{DC},$ battery $0^{2)} = 90260 V_{AC}$ $6^{2)} = 1228 V_{DC},$ | 0 = without R ²⁾ = 2 relays G ⁷⁾ = 2 x solid-state relays P ⁸⁾ = 3 x solid-state relays | <pre>0 = without Y = special (please specify in clear text)</pre> |

¹⁾ Not for ZOK-E1, E2, E3 and E5 ²⁾ See table below ³⁾ Only for housing ZOK-xxK, ZOK-xxM, ZOK-xxO ⁴⁾ Only for ZOK-ZxF ⁵⁾ In preparation ⁶⁾ Option E5 possible only with remote I.S.isolator ⁷⁾ Standard for ZOK-E2 ⁸⁾ Standard for ZOK-E5 ⁹⁾ For ZOK-ZxP

Overview of electrical options and corresponding housings

| Model | Electronics | Housing | Supply voltage | | Supply voltage | | Relay option | solid-state relays |
|-------|---------------------|----------------|----------------|-----------------------------|-------------------|----------|--------------|--------------------|
| | | | Option | Battery option | | | | |
| | | K/0 | 3 | standard | | no | | |
| | Z1 | М | 3 | | | | | |
| | | Р | 6/0 | no | no | | | |
| | | F | 3/0 | yes (with voltage option 3) | | | | |
| | Z2 | K/0 | 6 | no | standard | | | |
| | | М | 0 | | | | | |
| 701/ | | Р | 6/0 | | | | | |
| ZOK | | F | 6/0 | | | | | |
| | | K/0 | 3/6 | use (with ention 2) | Z5 with option 6 | | | |
| | | М | 3/0 | yes (with option 3) | 25 WILLI OPLION 6 | | | |
| | Z3/Z5 | Р | 6/0 | no | standard | | | |
| | | F | 3 | standard | no | | | |
| | | I ⁻ | 6/0 | no | standard | _ | | |
| | E1/E31) | K/M | 3 | standard | no | | | |
| | E2/E5 ¹⁾ | K/M | 3 | no | no | standard | | |

¹⁾ Without backlighting

Accessories

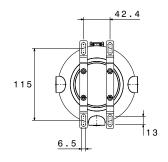
| Description | Model | | |
|--|----------------|--|--|
| Stainless steel wall mounting kit | ERS-ZOK-023618 | | |
| Stainless steel 2" pipe mounting kit | ERS-ZOK-003402 | | |
| Cooling fin for high temperature flowmeter | ERS-ZOK-023619 | | |
| Batterypack ATEX/IECEx, 3,6 V | ERS-BATEX036 | | |

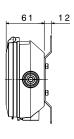
ERS-BATEX036 is part of standard scope of delivery of ZOK-E1/E3



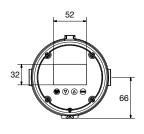
Dimensions [mm]

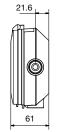
ZOK-ExK/-ZxK

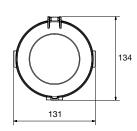




ZOK-ExM/-ZxM

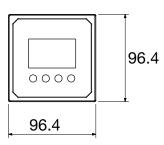




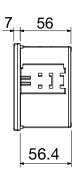




ZOK-ZxP







ZOK-ZxF

